### Fall 2019 Graduate Enrollment - Naropa University

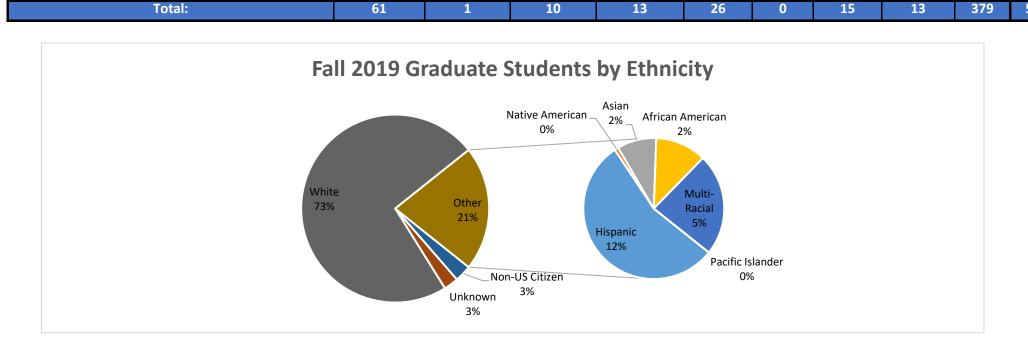
Students registered for .5 or more credit hours for the Fall 2019 semester, per census data extracted from Jenzabar CX on 09.10.2019

#### **Graduate Programs by Gender**

craaatic regions at contact					
	Female	Male	Another	Unknown	Total
Clinical Mental Health Counseling (all)	287	80	11	7	385
CMHC: Mindfulness Based Transpersonal Counseling					
(TMBC - formerly COUN) 42.2803	97	32	3	2	134
CMHC: Transpersonal Art Therapy (TCAT - formerly					
ARTH) 42.2803	43	3	2	0	48
CMHC: Transpersonal Wilderness Therapy (TCWT -					
formerly WILD) 42.2803	32	7	0	1	40
CMHC: Mindfulness Based Transpersonal Counseling					
Hybrid 42.2803	19	6	0	3	28
CMHC: Contempative Psychology and Buddhist					
Psychology (CPBP - formerly CPSY) 42.2803	45	29	3	1	<i>78</i>
CMHC: Somatic Counseling (all) 42.2803	51	3	3	0	<i>57</i>
CMHC: Somatic Counseling Body Psychotherapy	23	3	1	0	27
CMHC: Somatic Counseling Dance Movement	26	0	2	0	28
CMHC: Somatic Counseling Dual	2	0	0	0	2
Contemplative Education 13.9999	0	0	0	0	0
Creative Writing (Low Residency) 23.1302	8	3	1	0	12
Creative Writing and Poetics 23.1302	12	8	2	1	23
Ecopsychology 42.9999	28	5	0	0	33
Master of Divinity 39.0701	8	6	2	1	17
Religious Studies MA 38.0201	4	4	0	0	8
Religious Studies with Language 38.0201	4	5	0	1	10
Resilient Leadership 30.0601	9	8	2	0	19
Theater: Contemporary Performance 50.0599	5	6	0	0	11
Grand Total	365	125	18	10	518

# Fall 2019 Graduate Enrollment - Naropa University

		Native		African	Multi-	Pacific	Non-US			
	Hispanic	American	Asian	American	Racial	Islander	Citizen	Unknown	White	Total
Clinical Mental Health Counseling (all)	41	1	7	8	15	0	12	11	290	385
CMHC: Mindfulness Based Transpersonal Counseling									_	
(TMBC - formerly COUN) 42.2803	19	1	2	3	5	0	5	4	95	134
CMHC: Transpersonal Art Therapy (TCAT - formerly ARTH)										
42.2803	4	0	0	0	3	0	0	1	40	48
CMHC: Transpersonal Wilderness Therapy (TCWT -										
formerly WILD) 42.2803	2	0	0	2	0	0	2	1	33	40
CMHC: Mindfulness Based Transpersonal Counseling Hybrid										
42.2803	1	0	0	1	2	0	0	3	21	28
CMHC: Contempative Psychology and Buddhist Psychology										İ
(CPBP - formerly CPSY) 42.2803	8	0	2	1	3	0	4	1	59	<i>7</i> 8
CMHC: Somatic Counseling (all) 42.2803	7	0	3	1	2	0	1	1	42	57
CMHC: Somatic Counseling Body Psychotherapy	3	0	1	0	0	0	0	0	23	27
CMHC: Somatic Counseling Dance Movement	4	0	2	1	2	0	1	1	17	28
CMHC: Somatic Counseling Dual	0	0	0	0	0	0	0	0	2	2
Contemplative Education 13.9999	0	0	0	0	0	0	0	0	0	0
Creative Writing (Low Residency) 23.1302	0	0	0	0	0	0	0	0	12	12
Creative Writing and Poetics 23.1302	4	0	0	1	0	0	1	1	16	23
Ecopsychology 42.9999	5	0	1	1	3	0	0	0	23	33
Master of Divinity 39.0701	2	0	0	0	2	0	1	0	12	17
Religious Studies MA 38.0201	3	0	0	1	3	0	0	0	1	8
Religious Studies with Language 38.0201	2	0	1	1	0	0	1	1	4	10
Resilient Leadership 30.0601	2	0	0	1	3	0	0	0	13	19
Theater: Contemporary Performance 50.0599	2	0	1	0	0	0	0	0	8	11



#### Fall 2019 Undergraduate Enrollment - Naropa University

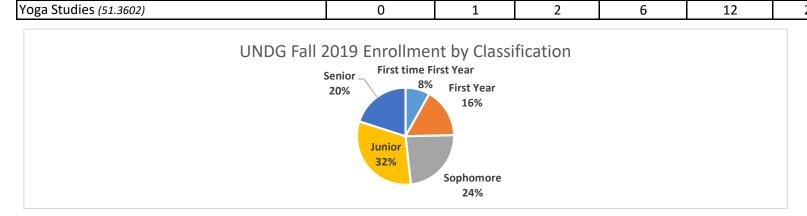
Students registered for .5 or more credit hours for the Fall 2019 semester, per census data extracted from Jenzabar CX on 09.10.2019

3

8

23

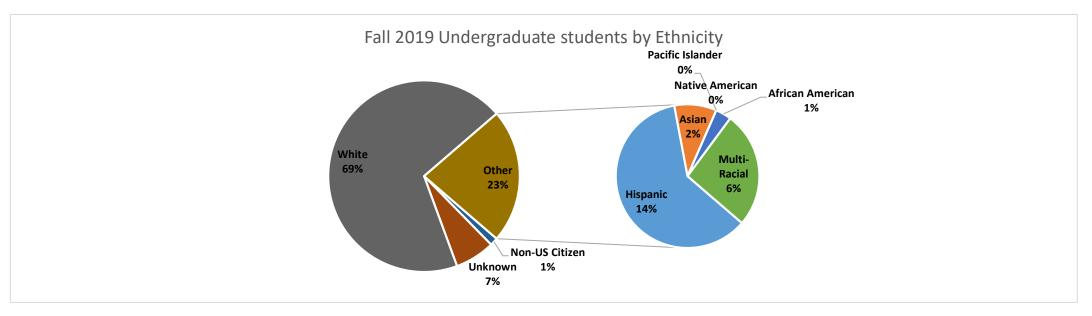
<b>Undergraduate Majors by FA19 Classification at </b>	census						
		First time					
Classification:	Certificate	First Year	First Year	Sophomore	Junior	Senior	Total
Total:	2	30	61	87	117	74	371
By 1st major:							
Art Therapy (51.2301)	0	3	5	10	10	7	35
Contemplative Psychology (42.0101)	0	12	19	35	41	29	136
Creative Writing and Literature (23.0101)	0	2	5	5	5	2	19
Early Childhood Education (13.1210)	0	0	0	0	4	3	7
Elementary Education (13.1202)	0	1	3	3	2	2	11
Environmental Studies (03.0103)	0	3	7	6	7	4	27
Interdisciplinary Studies (30.9999)	0	3	9	12	20	10	54
Music (50.0901)	0	1	2	2	3	4	12
Peace Studies (30.0501)	0	0	0	0	2	0	2
Religious Studies (38.0201)	0	0	3	3	8	5	19
Traditional Eastern Arts - Yoga (31.0599)	2	0	0	0	0	3	5
Undecided (24.0102)	0	3	4	4	2	0	13



E-II 2040	the decrease and are a	e II	to the state
Fall ZU19	Undergraduate	Enrollment	DV FINNICITY

Visual Arts (50.0702)

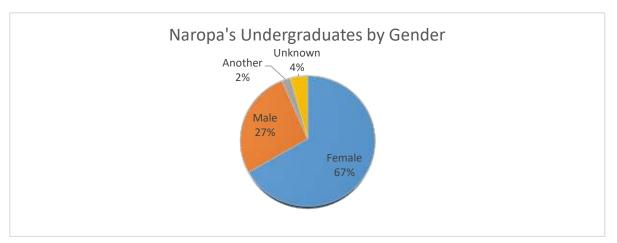
			Native	Pacific	African	Multi-	Non-US			Grand
	Hispanic	Asian	American	Islander	American	Racial	Citizen	Unknown	White	Total
Art Therapy (51.2301)	4	1	0	0	0	0	0	3	27	35
Contemplative Psychology (42.0101)	16	3	0	0	2	11	1	6	97	136
Creative Writing and Literature (23.0101)	4	1	0	0	1	1	0	1	11	19
Early Childhood Education (13.1210)	1	0	0	0	0	0	0	0	6	7
Elementary Education (13.1202)	1	0	0	0	0	0	0	0	10	11
Environmental Studies (03.0103)	7	0	0	0	0	4	0	1	15	27
Interdisciplinary Studies (30.9999)	4	0	0	0	0	3	3	7	37	54
Music (50.0901)	3	1	0	0	0	0	0	1	7	12
Peace Studies (30.0501)	1	0	0	0	0	0	0	0	1	2
Religious Studies (38.0201)	2	0	0	0	0	0	0	1	16	19
Traditional Eastern Arts - Yoga (31.0599)	0	0	0	0	0	0	0	2	3	5
Undecided (24.0102)	2	0	0	0	0	0	0	2	9	13
Visual Arts (50.0702)	3	0	0	0	0	0	1	1	3	8
Yoga Studies (51.3602)	3	2	0	0	0	3	0	0	15	23
Total:	51	8	0	0	3	22	5	25	257	371



# Fall 2019 Undergraduate Enrollment - Naropa University

Fall 2019 Census Data

Undergraduate Majors by Gender					
1st Major	Female	Male	Another	Unknown	Total
Art Therapy (51.2301)	27	5	1	2	35
Contemplative Psychology (42.0101)	91	41	1	3	136
Creative Writing and Literature (23.0101)	12	3	4	0	19
Early Childhood Education (13.1210)	5	0	0	2	7
Elementary Education (13.1202)	8	3	0	0	11
Environmental Studies (03.0103)	21	5	1	0	27
Interdisciplinary Studies (30.9999)	39	8	1	6	54
Music (50.0901)	5	7	0	0	12
Peace Studies (30.0501)	2	0	0	0	2
Religious Studies (38.0201)	8	9	0	2	19
Traditional Eastern Arts - Yoga (31.0599)	3	2	0	0	5
Undecided (24.0102)	7	6	0	0	13
Visual Arts (50.0702)	5	3	0	0	8
Yoga Studies (51.3602)	14	8	0	1	23
Grand Total	247	100	8	16	371



2nd Majors			
	1st Major	2nd Major	Total
Art Therapy (51.2301)	35		35
Contemplative Psychology (42.0101)	136	4	140
Creative Writing and Literature (23.0101)	19	2	21
Early Childhood Education (13.1210)	7	1	8
Elementary Education (13.1202)	11		11
Environmental Studies (03.0103)	27		27
Interdisciplinary Studies (30.9999)	54		54
Music (50.0901)	12	0	12
Peace Studies (30.0501)	2		2
Religious Studies (38.0201)	19	4	23
Traditional Eastern Arts - Yoga (31.0599)	5	1	6
Undecided (24.0102)	13		13
Visual Arts (50.0702)	8	4	12
Yoga Studies (51.3602)	23	17	40
Grand Total	371	33	404